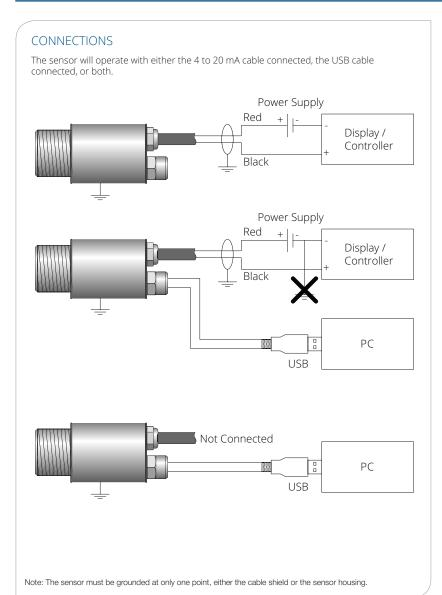
# **PyroUSB**

# USB Configurable Infrared Temperature Sensors with 4-20 mA Output



- Temperature ranges from -40°C to 2000°C
- 2-wire 4-20 mA output
- Fully configurable via USB using Modbus protocol
- Cable and software included
- Specialised models for measuring metals, hightemperature objects or glass surfaces
- General-purpose models for most other applications
- Peak and valley hold mode allows easy measurement of objects on conveyors
- Stainless steel housing, sealed to IP65
- Quick and easy installation



PyroUSB Series infrared pyrometers measure temperatures from -40°C to 2000°C accurately and consistently, with an outstanding response time of 200 ms. The 4 to 20 mA output is compatible with almost any indicator, controller, recorder or data logger. without the need for special interfacing or signal conditioning.

A choice of measurement wavelengths is available to suit a range of applications.

**General-purpose** PUA8 (8-14  $\mu$ m) models can measure from -40°C to 1000°C. They are suitable for measuring high-emissivity materials such as paper, thick plastics, food, pharmaceuticals, rubber, asphalt and painted surfaces. These models are capable of measuring very low temperatures, so they are ideal for sub-zero measurements in the food, logistics and storage industries.

**Short-wavelength** PUA2 (2.2  $\mu$ m) models have a choice of temperature ranges from 45°C to 2000°C. They provide a more accurate reading when measuring low-emissivity materials such as many reflective metals. They are also capable of measuring through glass viewports.

**Glass** PUA5 (5 μm) models have a choice of temperature ranges from 50°C to 1650°C. They are filtered at a wavelength where glass is least reflective, making them an ideal pyrometer for glass surface temperature measurement.

All models have USB communications. A USB cable is included and free software is available to download from the Calex website.

Data is transmitted via Modbus, so it is also easy to configure and read temperatures from the sensor using third-party

The USB cable has an IP65 connector at the sensor end, and an IP65 cap protects the sensor when the USB cable is not connected.



#### **SOFTWARE**

The sensor can be configured using the included USB cable and a choice of Windows software. It is also possible to take temperature readings, see temperature charts and log data via USB in real time.

CalexConfig and CalexSoft 2 are available to download free of charge at www.calex.co.uk/software.

#### **CALEXCONFIG**



Simple, touch-friendly software for one sensor.

# FEATURES (CALEXCONFIG AND CALEXSOFT 2)

- Temperature display (°C or °F)
- Scrolling temperature chart
- Data logging to comma-separated text file, Excel-compatible
- PyroUSB sensor configuration:

Emissivity setting

Averaging

Peak/valley hold processing

Reflected energy compensation

4-20 mA output temperature scale

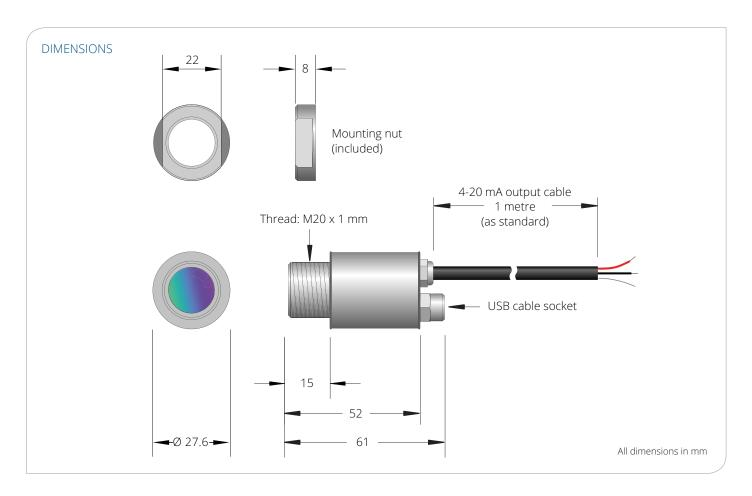
#### CALEXSOFT 2




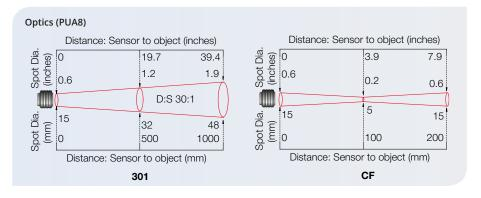
Multi-channel software for Calex sensors with digital communications.

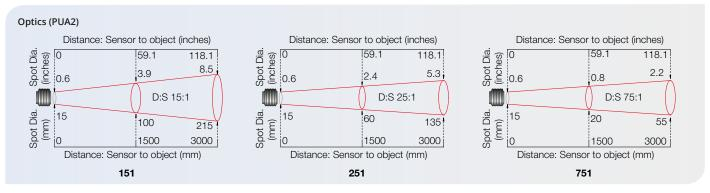
### THIRD-PARTY SOFTWARE

The PyroUSB can also be used with third-party Modbus software. Modbus protocol information is provided in the Operator's Guide, available to download at www.calex.co.uk and supplied with each sensor.









General Specifications				
Model	PUA2	PUA5	PUA8	
Spectral Response	2.2 μm	5 μm	8 to 14 µm	
Application	Ferrous metals and high-temperature targets	Glass	General purpose	
Temperature range	Choice of ranges from 45°C to 2000°C	Choice of ranges from 50°C to 1650°C	-40°C to 1000°C	
Response time	200 ms			
Output	2-wire, 4-20 mA, linear with measured temperature			
Communications	USB 2.0 (removable USB cable and software included) using the Modbus protocol			
Optics	Choice of optics for small or large targets at short or long distances (see Optics)			
Accuracy	± 2°C or 1% of reading, whichever is greater	± 1°C or 1% of reading	g, whichever is greater	
Repeatability	± 0.5°C or 0.5% of reading, whichever is greater			
Emissivity Setting	0.1 to 1.0			
Maximum Span (4-20 mA output)	Full temperature range			
Minimum Span (4-20 mA output)	100°C			

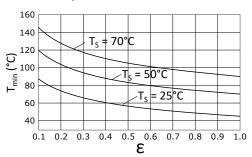
Electrical		
Supply Voltage	24 V DC (28 V DC max)	
Sensor Voltage (minimum)	6 V DC	
Maximum Loop Impedance	900 Ω @ 24 V DC	

Mechanical		
Construction	Stainless Steel	
Dimensions	Ø 27.6 x length 61 mm including cable glands	
Thread mounting	M20 x 1 mm pitch, length 15 mm	
4-20 mA Output Cable Length	1 m (standard), up to 30 m (optional)	
Weight with 1 m Output Cable	155 g	
USB Cable Length	1.8 m	
Relative Humidity	95% max. non-condensing	

Environmental	
Environmental Rating	IP65
Ambient (Operating) Temperature	0°C to 70°C (cooled models are available for higher temperatures)

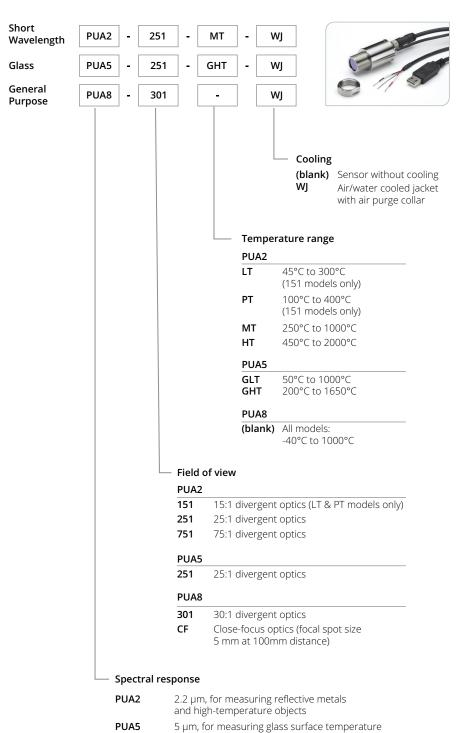
## MINIMUM MEASURABLE TEMPERATURE

(PUA2-151-LT only)



Graph showing the minimum measurable object temperature (Tmin), determined by surface emissivity (ε) and sensor temperature (TS).

**MODEL NUMBERS ACCESSORIES** 



# Laser sighting tool LSTL











# ACCESSORIES ALSO AVAILABLE

Fixed mounting bracket FBL

Extended 4-20 mA output cable:

for PyroUSB models without cooling **PUACE**for PyroUSB WJ models **PUACEHT** 

(Maximum factory-fitted cable length: 30 m)

Calibration certificate, UKAS traceable, 3 standard temperature points **CALCERTA** 

8 to 14 μm, general-purpose, for non-reflective

non-metals, painted metal surfaces and most

other applications

PUA8